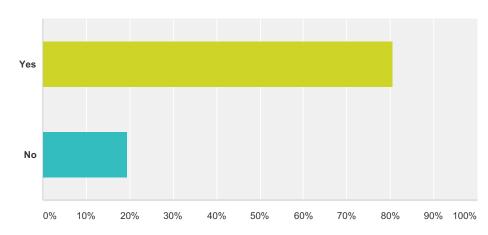
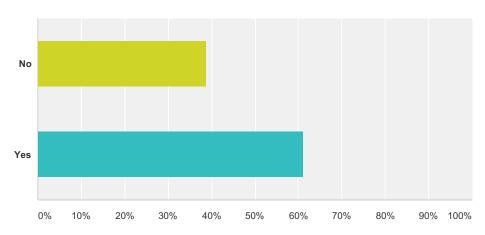
## Q1 Has a care coordination position description been established in your office or organization?

Answered: 36 Skipped: 3



Answer Choices	Responses
Yes	<b>80.56%</b> 2
No	19.44%
Total	3

# Q2 Are there specific requirements (training, degree, experience) for the position? If so, what are they?

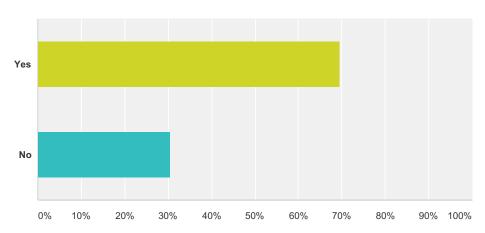


Answer Choices	Responses	
No	38.89%	14
Yes	61.11%	22

Total 36

### Q3 Are care coordination roles and responsibilities clearly articulated?

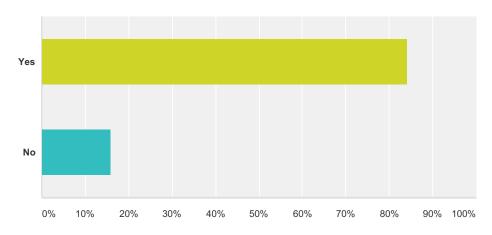




Answer Choices	Responses	
Yes	69.44%	25
No	30.56%	11
Total		36

# Q4 Are there principles that guide the practice and care coordination (like, family-centeredness, the medical home model, etc.)?

Answered: 38 Skipped: 1

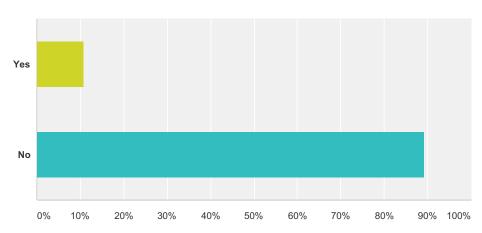


Answer Choices	Responses
Yes	<b>84.21</b> % 32
No	<b>15.79%</b> 6

Total 38

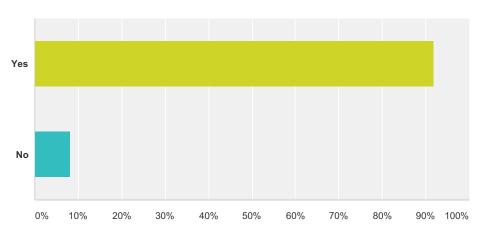
### Q5 Does your practice bill for any of your activities/services?





Answer Choices	Responses
Yes	10.81%
No	<b>89.19%</b> 33
Total	37

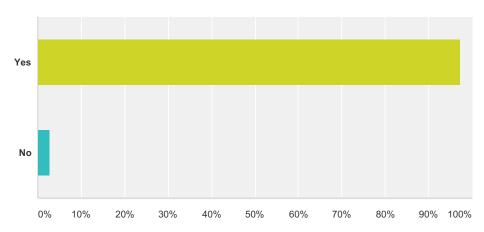
### Q6 Comprehensive information about local services and resources?



Answer Choices	Responses
Yes	<b>91.89%</b> 34
No	8.11%
Total	37

### Q7 Assisting patients/families with referrals to specialists, community services, etc.?

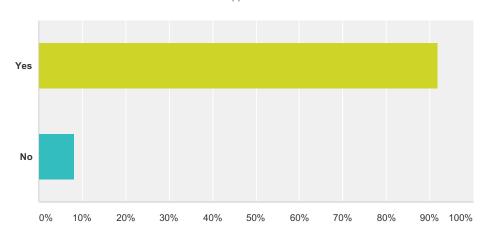
Answered: 37 Skipped: 2



Answer Choices	Responses	
Yes	97.30%	36
No	2.70%	1
Total		37

### Q8 Assisting patients/families with orders for special equipment, supplies, services?

Answered: 37 Skipped: 2

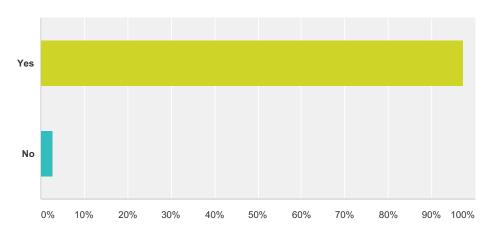


Answer Choices	Responses
Yes	91.89% 34
No	8.11%
Total	37

#### Q9 Facilitating communication among

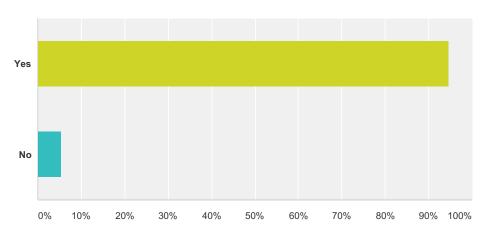
#### clinicians, agencies, and/or organizations?

Answered: 37 Skipped: 2



Answer Choices	Responses	
Yes	97.30%	36
No	2.70%	1
Total		37

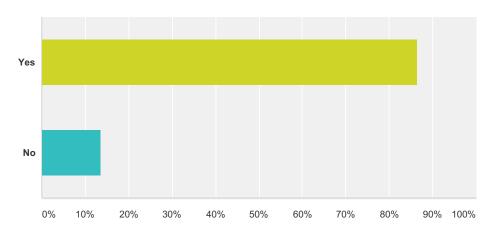
## Q10 Communicating/coordinating with schools around care, accommodations, etc.?



Answer Choices	Responses
Yes	<b>94.59%</b> 35
No	<b>5.41%</b> 2
Total	37

Q11 Assisting families with insurance or other funding issues?

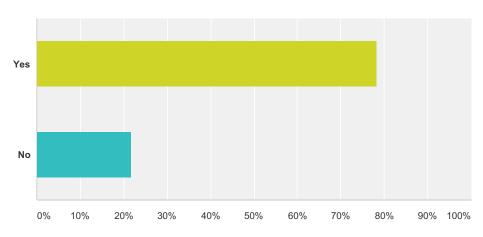
Answered: 37 Skipped: 2



Answer Choices	Responses	
Yes	86.49%	32
No	13.51%	5
Total		37

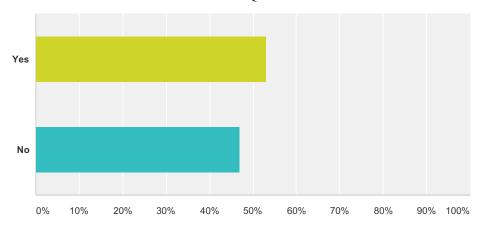
### Q12 Working with insurance-based care managers?

Answered: 37 Skipped: 2



Answer Choices	Responses
Yes	<b>78.38</b> % 29
No	21.62%
Total	37

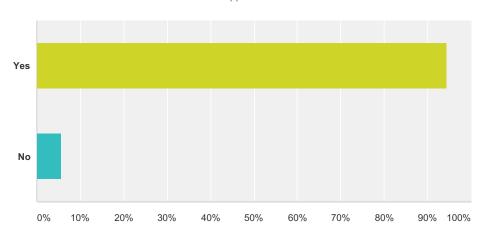
### Q13 Pre-visit calls to help prepare for some patients' visits?



Answer Choices	Responses	
Yes	52.94%	18
No	47.06%	16
Total		34

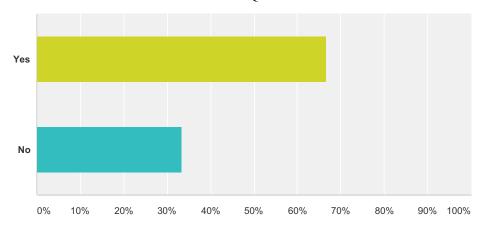
### Q14 Identifying and assessing patient/family needs?

Answered: 36 Skipped: 3



Answer Choices	Responses	
Yes	94.44%	34
No	5.56%	2
Total		36

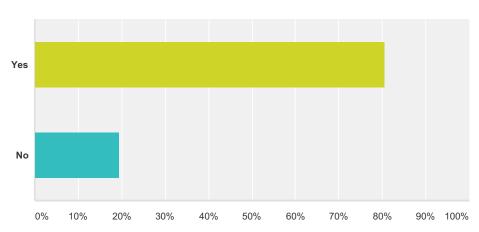
### Q15 Assisting with developing and updating care plans for patients?



Answer Choices	Responses	
Yes	66.67%	24
No	33.33%	12
Total		36

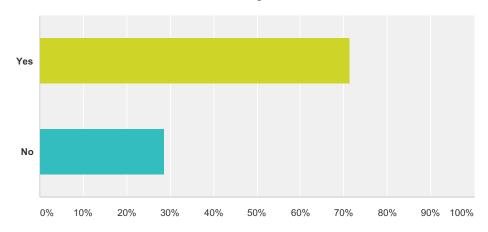
### Q16 Supporting implementation/follow-through on care plans?





Answer Choices	Responses	
Yes	80.56%	29
No	19.44%	7
Total	3	36

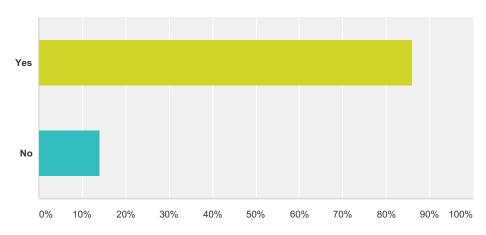
# Q17 Assessing patient/family skills or adherence (e.g., school attendance, physical therapy, inhaler technique, g-tube management, etc.)?



Answer Choices	Responses	
Yes	71.43%	25
No	28.57%	10
Total		35

# Q18 Contacting patients/families between visits to support and assure their follow-through on care plans or other specific recommendations or plans?

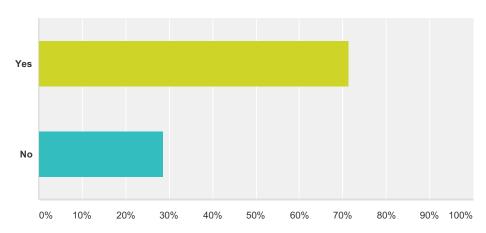




Answer Choices	Responses	
Yes	86.11%	31
No	13.89%	5
Total		36

Q19 Finding and sharing information with families about their child's condition, treatment, etc.?

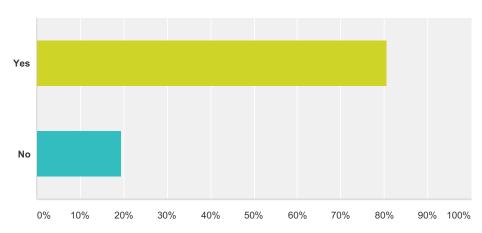
Answered: 35 Skipped: 4



Answer Choices	Responses	
Yes	71.43%	25
No	28.57%	10
Total		35

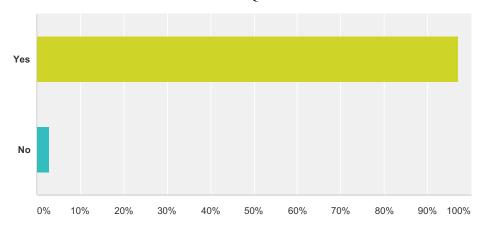
### Q20 Educating and/or counseling patients and families?

Answered: 36 Skipped: 3



Answer Choices	Responses
Yes	<b>80.56%</b> 29
No	19.44% 7
Total	36

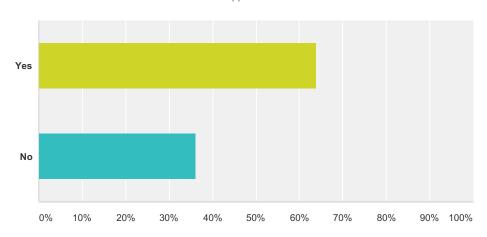
### Q21 Advocating for patients/families?



Answer Choices	Responses	
Yes	97.14%	34
No	2.86%	1
Total		35

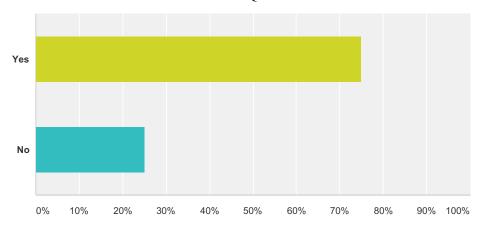
### Q22 Drafting letters of medical necessity or other communications from the practice?





Answer Choices	Responses	
Yes	63.89%	23
No	36.11%	13
Total		36

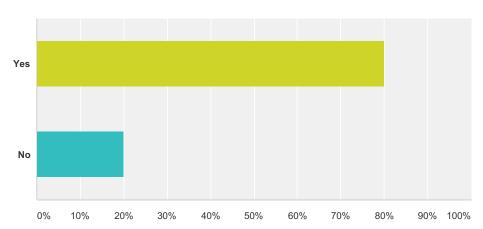
### Q23 Tracking down clinical information (referral letters, ED reports, labs, etc.)?



Answer Choices	Responses	
Yes	75.00%	27
No	25.00%	9
Total		36

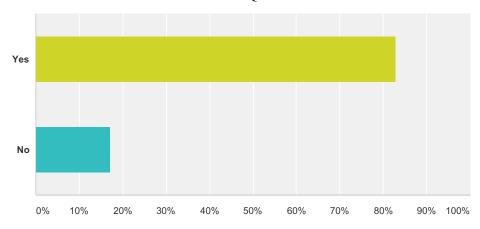
#### Q24 Tracking referrals to assure followthrough by patient, specialist, and your practice?

Answered: 35 Skipped: 4



Answer Choices	Responses	
Yes	80.00%	28
No	20.00%	7
Total		35

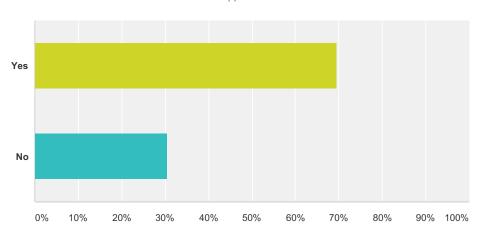
### Q25 Participating in and supporting quality improvement efforts/projects?



Answer Choices	Responses	
Yes	82.86%	29
No	17.14%	6
Total		35

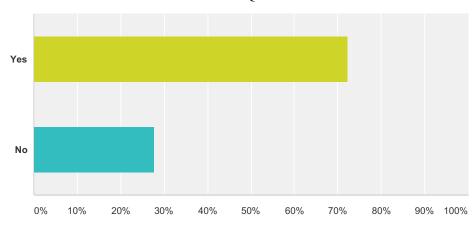
### Q26 Maintaining patient registries (e.g., for CYSHCN, asthma, flu shots, etc.)?





Answer Choices	Responses	
Yes	69.44%	25
No	30.56%	11
Total		36

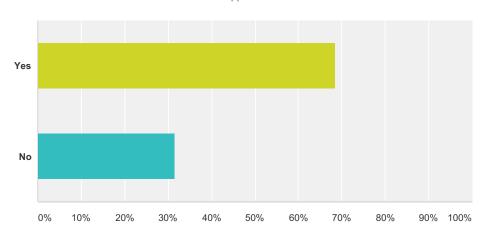
### Q27 Documenting care coordination activities in the patient record?



Answer Choices	Responses	
Yes	72.22%	26
No	27.78%	10
Total		36

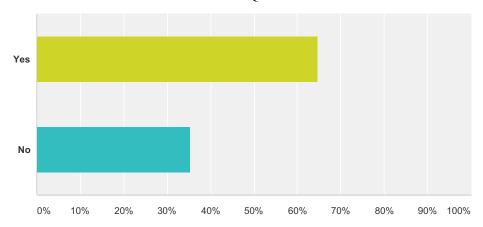
### Q28 In person in conjunction with visits to clinicians in the practice?





Answer Choices	Responses	
Yes	68.57%	24
No	31.43%	11
Total		35

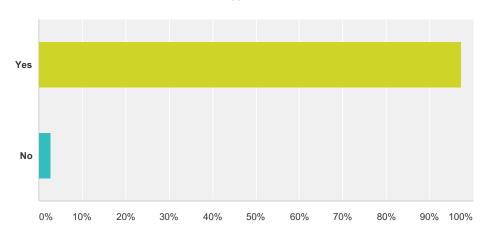
### Q29 In person at times when they are not seeing a clinician in the practice?



Answer Choices	Responses	
Yes	64.71%	22
No	35.29%	12
Total		34

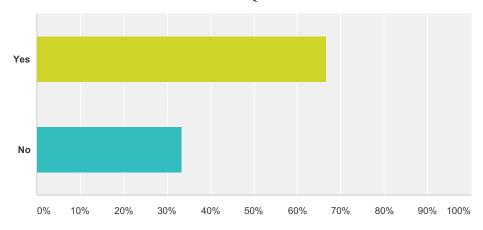
### Q30 By phone?

Answered: 36 Skipped: 3



Answer Choices	Responses
Yes	<b>97.22%</b> 35
No	<b>2.78%</b> 1
Total	36

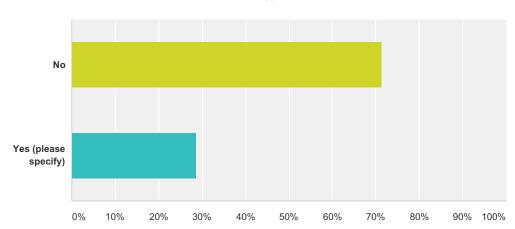
### Q31 Through electronic communication (email, text, social media)?



Answer Choices	Responses	
Yes	<b>66.67%</b>	24
No	<b>33.33%</b> 1	12
Total	3	36

#### Q32 In other ways?

Answered: 35 Skipped: 4

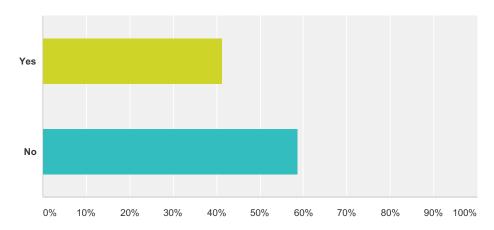


Answer Choices	Responses	
No	71.43%	25
Yes (please specify)	28.57%	10
Total		35

Q33 In the past week, roughly how many times have you interacted with a family or someone else on their behalf in your care coordination role?

# Q34 Does your practice have a patient portal as part of its electronic health record? If so, do you use that to communicate with patients/families?

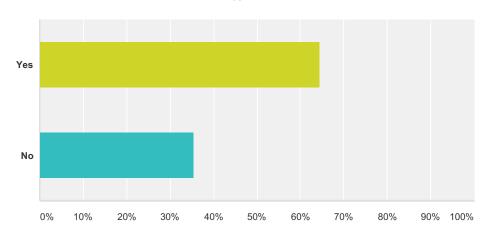
Answered: 29 Skipped: 10



Answer Choices	Responses	
Yes	41.38%	12
No	58.62%	17
Total		29

# Q35 Does your practice have a secure email system (usually requires the recipient to log in to a secure website)?

Answered: 31 Skipped: 8

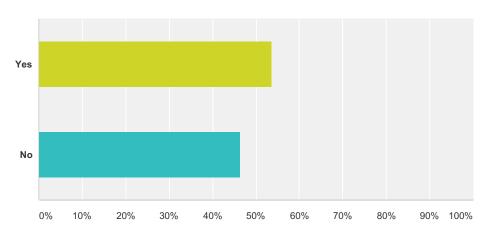


Answer Choices	Responses	
Yes	<b>64.52</b> %	)
No	<b>35.48</b> % 11	1

Total 31

## Q36 Are families asked for feedback about their experiences with health services/care coordination?

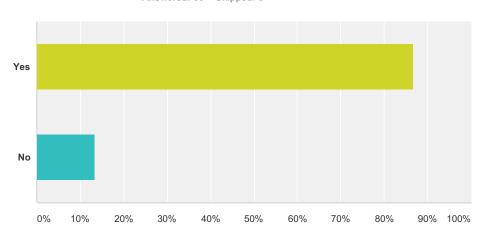




Answer Choices	Responses
Yes	<b>53.57%</b> 15
No	<b>46.43%</b> 13
Total	28

## Q37 Do the families you work with know who to contact for care coordination and how?

Answered: 30 Skipped: 9

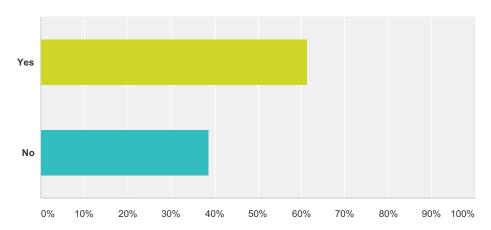


Answer Choices	Responses	
Yes	86.67%	26
No	13.33%	4

Total 30

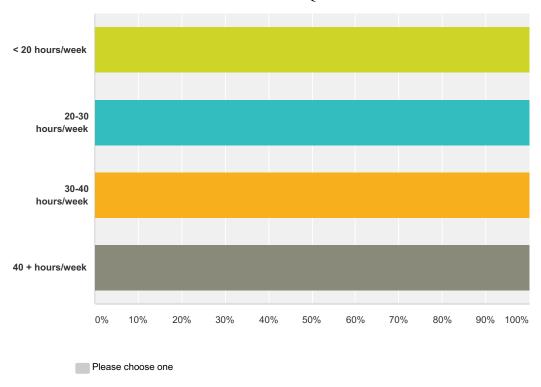
# Q38 Does the practice promote your services/availability to families through posters, handouts, newsletters, etc.?





Answer Choices	Responses	
Yes	61.29%	19
No	38.71%	12
Total		31

### Q39 Please enter the number of hours per week you work on average.

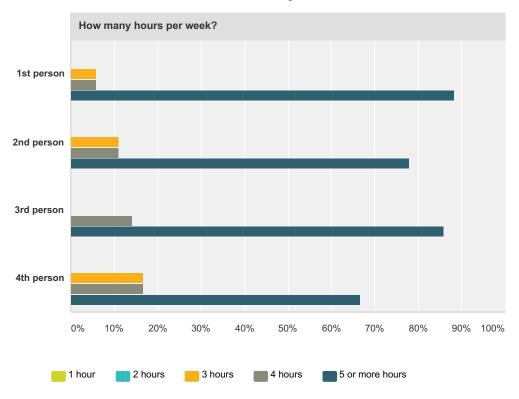


	Please choose one	Total
< 20 hours/week	100.00%	
	5	5
20-30 hours/week	100.00%	
	4	4
30-40 hours/week	100.00%	
	12	12
40 + hours/week	100.00%	
	12	12

Q40 How much of your time per week in hours is designated for care coordination and associated activities (like UCCCN meetings, self-education, etc.)?

Answered: 26 Skipped: 13

Q41 If you are not the only person in your clinic doing care coordination, please enter the approximate number of hours each spends per week performing those duties.



	1 hour	2 hours	3 hours	4 hours	5 or more hours	Total
1st person	0.00%	0.00%	5.88%	5.88%	88.24%	
	0	0	1	1	15	
2nd person	0.00%	0.00%	11.11%	11.11%	77.78%	
	0	0	1	1	7	
3rd person	0.00%	0.00%	0.00%	14.29%	85.71%	
	0	0	0	1	6	
4th person	0.00%	0.00%	16.67%	16.67%	66.67%	
	0	0	1	1	4	

### Q42 Please tell us about yourself.

Answer Choices	Responses	
Name	100.00%	28
Clinic/Organization	96.43%	27
Role or Title	96.43%	27
Email address	96.43%	27